Model A Flyer





Model A Ford Club of NSW Inc

Web site www.modelafordclubofnsw.com.au
May 2020

Club Meetings are held at Holroyd Community Centre, Miller St., Merrylands. The parking entrance is in Newman Street. Meetings are held from 8 pm on the second Friday of each month unless otherwise stated.

PRESIDENT'S REPORT



As the weeks go by and we are all still in isolation, the Easter holidays didn't seem the same without family and friends to enjoy the time with. But staying safe is the most important thing! I hope you all enjoyed your Easter in this trying time.

Anzac Day was different but what

a lovely way to pay tribute to our Anzacs. After
The Last Post and Reveille had sounded at 6am, I
went for my morning walk and was pleased to see
the number of people standing on their driveways
with candles.

4/ My body has a
disinfectant late
to ilet, and lastly
5/ I went to this
You have to gatl

How do you fill in your time during this period? I started to polish our Model A's, but after some time I ran out of wax. I checked on the essential shopping list, and wax was not on it.....thank

goodness! The cars would not have had any paint left on them or they would have called me the "Karate Grandpa" and made a movie.

Just remember - Life is still good! The scary part is, some of this sounds very familiar....

1/ Half of us are going to come out of this quarantine as amazing cooks. The other half will come out with a drinking problem.

2/ My daughter told me that home-schooling was going well. 2 of her students were suspended for fighting and 1 teacher was fired for drinking on the job.

3/ This morning I saw my neighbour talking to her dog. It was obvious she thought her dog understood her. I came into my house, told my cat.......We laughed a lot.

4/ My body has absorbed so much soap and disinfectant lately that when I pee it cleans the toilet, and lastly

5/ I went to this restaurant called "The Kitchen". You have to gather all the ingredients and make your own meal. I have no clue how this place is still in business????

Until next time, stay safe Col Bootle.

Your 2020 committee

President	Col Bootle	0400 076 255
V/President	John Hyland	4657 1734
Treasurer	Robert Brown	0439 731 066
Secretary	Rob Taylor	0434 314 198
Committee #1	Ken Young	0428 697 717
Committee #2	Ron Elks	0419 296 201
Public Officer	Rob Taylor	0434 314 198
Membership	Robert Brown	0439 731 066

CFC & CMC	Phil Dalton	0413 970 704
	Ron Elks	0419 296 201
Librarian	Carol Butler	4739 5723
Wanderers	Tom Virgona	0420 342 392
Newsletter	Rob Taylor	0434 314 198
11-1-1-1-1		

thetaylors79@bigpond.com

Mail: PO Box 1038 MERRYLANDS 2160

Members, all club meetings and events have been cancelled until further notice. Once the Government provide us with a clearance to resume normal activities, we will kick back into action. I think we will need to BIG event to celebrate.

2020 Model A Ford Club Events Wish List

Saturday 6th June - Maintenance Day, awaiting advice

Sunday 21st June - The Oaks Historical Society, 87 Edward Street, The Oaks awaiting advice

Sunday 19th July - Run through the Royal National Park finishing at Bundeena Bowling & Sports Club for lunch

Sunday 26th July - All Fords Day, but this event may be cancelled this year due to renovation of the Sydney Motor Sport Park.

Sunday 16th August - Combined Motor Club Day, location TBA

September 6th-13th - Model A Ford National Rally in Ballarat POSTPONED TO March 2021

Sunday 11th October - Mt Tomah Botanical Gardens

Saturday 24th October - Maintenance Day

Club 50th Anniversary Celebration Weekend

Friday 13th November - AGM

Saturday 14th November - 50th Anniversary Luncheon at Lilly's Function Centre Seven Hills

Sunday 15th November - 50th Anniversary Run to Prospect Reservoir.

Sunday 13th December - Christmas Luncheon Run to Berowra Waters Fish Café.



Where: 395 Guildford Road, Guildford, opposite Kane Street. Sydney Safety Training

When: Saturday 6th June commencing at 9am, if situation allows us to

Topic: Talk regarding electronic ignition v Model A ignition, the Model A distributor cam versus the B, plus anything else you want to talk about on the day.

What to bring: Your Model A, because it will be desperate for a run. Morning tea and sausage sizzle provided on site for \$5 per person.










There are 27 "figures of speech" or well known sayings in this picture, what are they? Let's start you off with "all your eggs in one basket".



Carburettor Idle RPM and Idle Air Mixture Adjustment





1. There are two external carburettor adjustments, and they affect only the idle performance. They are the idle adjustments.

RPM and idle air mixture

- 2. Turn Gas Valve under dash on passenger side to open (Pointing down).
- 3. **Preparation:** Fully warm the engine up, move spark control (on left side of steering wheel) up, turn the under dash choke control knob full clockwise and then counter clockwise about one turn, and move the hand throttle lever (on the right side of the steering wheel) all the way up. If engine tend to die, pull the throttle lever down a little.
- 4. Preliminary Idle RPM adjustment: Turn the adjusting screw on the carburettor throttle arm until the end of the threads is making contact with the stop. You should now be able to put the hand throttle lever all the way up without the engine tending to die. Go back to the adjusting screw on the carburettor throttle arm and adjust it to a low RPM, just faster than where engine tends to stall. This will ensure that the carburettor idle circuit is functioning.
- 5. Idle Air mixture adjustment: Slowly turn the idle air mixture screw clockwise until the engine begins to stall, and note the position. Slowly turn the idle air mixture screw counter clockwise until the engine begins to stall and note the position. Now, adjust the screw about half way between the two positions, and you will often hear a very slight increase in engine RPM. (Idle air mixture screw should be about 1–1/2 turns out from full clockwise.)
- 6. **Final Idle RPM adjustment:** Pull the spark lever about 3/4 down. Readjust the idle RPM adjustment for the idle speed that you prefer. (If adjusted too high, you will likely tend to grind gears when driving.)

Copied from the Model-A.org website. I am sure others may differ in this.

A figure of speech answers.

		Spill the beans	.41
Time flies	.72	On a silver platter	.61
From rags to riches	.92	Heart on your sleeve	.11. 12.
Cold feet	.25.	Ace up your sleeve	II.
Pull your socks up	.42	Joker in the pack	.01
Kick the bucket	.53	Keep your cards close to your chest	.6
The cat's got your tongue	.22	Ear worm	.8
No room to swing a cat	.12	Born with a silver spoon in your mouth	.8 .7 .8
A shadow of your former self	.02	Stiff upper lip	.9
Walking on egg shells	.61	A serew loose	5.
Put all your eggs in one basket	.81	Bald as a coot	
To tie the knot	.71	Cherry on the cake	.£ .4.
Red herring	.91	Piece of cake	7.
Big cheese	.51	In a nutshell	Ţ.

Our website modelafordclubofnsw.com.au

Now that you have a little more time, take a look at our website. In particular check out the "Technical" page, which comes under "Events". Place your cursor on "Events" and a drop down menu will reveal "Technical". The technical page has numerous links to information about the mechanical operation of your Model A. Some are animated, which really assist in understanding how things work. The links are:

Starting and Driving your Model A Greasing your Model A

Model A Carburettor Function/Adjustment Model A Ignition System

<u>Distributor Techniques Article</u> <u>Model A Ford Ignition Diagnostics</u>

The Ammeter Structure The Ammeter Function

She jumps out of gear? Transmission overhaul

<u>The Horn</u> <u>Roadside Trouble Shooting</u>

Basic Wiring Diagram

So visit https://modelafordclubofnsw.com.au/?page_id=73 and open these links which will reveal a wealth of information.





Back Row: Leon, Kate, Rhonda, Roz, John, Mal, Denise, Paul, Paula, Steven, Meagan, Faye, Pat, Neil, Di

Front Row: Alan, Peter, Nola, Peter, Paul

Photos from the archives...

Wanted 1929 Folding Window Stanchions

These window stanchions were an after market product for the 1929 Model A Roadster. They were cast in brass and then chromed, and allowed you to fold the windscreen forward on to the fuel tank top. I am not sure if any members have these on their roadsters. The picture below is from Henrys Lady page 117.

Contact Rob Taylor 0434 314 198 if you have a set available.



This very desirable accessory folding windshield stanchion permits the windshield to be folded flat on the cowl.



Shown for comparison is a standard 1929 windshield lower section. Note similarity to the accessory frame in that area.




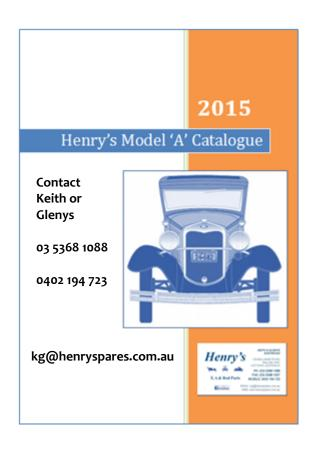


For Sale Club Badges

Metal Radiator Badges \$25 Cloth Badges \$10 Window Stickers \$5

Speak to Robert Brown, 0439 731 066 if interested please.





Market Place

For Sale: 1928 AR Phaeton in parts. Ready to restore \$3500 ONO call Russ 0438 130 641

For Sale: B Motor, needs restoring, \$250 Russ 0438 130 641

For Sale: 28/29 Honey comb radiator good cond \$150 Craig Finney 0438 881 417 For Sale: 5 x 19" Rims good condition \$500 the lot, Craig Finney 0438 881 417

For Sale: 1928 Phaeton, fully restored. \$25,000 ONO Rolfe Chrystal m: 0414653250 w: 02 9653 1715

Wanted: Running board bracket (long) John Hyland 4657 1734

For Sale 1931 Deluxe 2 Door Phaeton

HERE IS AN OPPORTUNITY TO OWN A UNIQUE MODEL A FORD WITH ONE OF THE RAREST BODY STYLES. Canadian RHD 1931 Deluxe 2 Door Phaeton. One of the rarest body styles ever made. Ground-up restoration completed in 2010. Concourse winner 2010 in Launceston and Blue Ribbon Winner 2012 in Ipswich. Also featured in 'Restored Cars Magazine'. Over \$100,000 spent on restoration. Only 1365 miles since restoration. 6 wheel equipped, leather seats as original, fitted with Mitchell Syncro gearbox, trafficators and luggage rack and box. POA Contact Allen Stafford 0417 043 102(m), or 02 62413360(h). Car is located in Canberra.





For Sale in Sydney 1928 Phaeton

Original except for new

upholstery, top, side curtains, tyres and battery

Reasonable Offers Considered

Rolfe Chrystal m: 0414653250 w: 02 9653 1715





50th Anniversary Badges.

There will be three badges available to celebrate our 50th Anniversary in November.

- Cloth Iron on shown below
- Metal Radiator Badge
- Smaller hat badge.

Now available for \$20 for all three + \$5 postage. Contact Rob Brown 0439 731066



		For	d Au	stra	lia S	ales	- 19	28 -	- Mo	del	Δ		
MODEL	JAN		MAR									DEC	TOTAL
Phaeton	-	-	-	-	6	9	278	716			1243		5101
Roadster	-	_	_	_	6	1	4	3	-	-	1	-	15
Light Delivery	-	-	-	-	-	-	-	21	54	65	159	161	460
Van	-	_	_	_	_	-		8	10	10	21	18	67
Car Chassis		_		-	7		1	45	6	38	51	112	260
Fordor	-	_	_	_	-	_	-	2	20	8	40	25	95
Tudor	-	_	_	_	8	14	20	48	145	17	117	155	524
Sports													
Coupe	-	-	-	-	6	8	7	1	48	54	15	13	152
Business								_	10				4.0
Coupe	-	-	-	-	-	-	-	1	10	1	-	-	12
Truck					7			1	1 -	,	10	2.4	/ 2
Chassis	-	-	-	-	7	-	-	1	15	6	10	24	63
Trucks AA	1	-	-	-	-	1	11	14	13	11	3	1	54
-	-	-	-	-	-	-	-	-	-	-	-	-	6803
		For	d Au	stra	lia S	ales	- 19	929 -	- Mo	del A	A		
MODEL	JAN	FEB	MAR	APR	MAY	JUN	JULY	AUG	SEP	ОСТ	NOV	DEC	TOTAL
Phaeton	820	657	417	235	341	310	232	282	408	496	466	554	5218
Roadster	29	149	11	61	233	190	195	185	203	208	193	280	1937
Light Delivery	193	157	112	101	82	85	82	94	116	102	118	110	1352
Van	15	10	6	6	4	8	10	14	4	14	26	9	126
Car Chassis	84	56	43	48	67	30	42	38	47	27	43	33	558
Fordor	56	51	85	20	11	17	23	32	37	52	58	52	494
Tudor	123	109	45	21	29	13	21	31	27	40	34	38	531
Sports Coupe	32	41	35	22	12	12	19	14	15	27	26	26	281
Business Coupe	-	-	-	-	-	-	-	-	-	-	-	-	0
Truck Chassis	45	483	154	137	122	145	156	154	184	203	165	101	2049
Trucks AA	43	257	198	94	85	98	116	110	107	154	147	134	1543
-	-	-	-	-	-	-	-	-	-	-	-	-	14089
Tractor	-	5	2	-	1	1	-	-	40	103	113	133	398
		For	d Au	stra	lia S	ales	- 19	930 -	- Mo	del	Α		
MODEL	JAN		MAR								NOV	DEC	TOTAL
Phaeton	355	362	279	194	62	31	26	204	214	40	-	_	1767
Roadster	197	183	53	28	7	-	-	3	3	-	-	-	474
Light Delivery	88	99	80	46	53	50	58	23	21	11	13	8	550
Van	-	_	1	-	_	_	_	_	_	_	-	-	1
Car Chassis	7	30	28	19	14	20	13	4	2	7	7	5	156
Fordor	46	26	16	4	5	-	3	57	13	2	-	_	172
Tudor	16	31	13	17	9	3	6	65	47	9	7	5	228
Sports Coupe	16	20	9	13	6	-	2	11	5	1	-	-	83
Business Coupe	_	-	-	_	-	-	_	-	-	_	-	-	0
Truck AA	120	91	73	55	39	9	26	21	34	25	49	21	563
Truck chassis	120	69	64	45	39	38	42	19	17	16	40	26	535

			1	1		1	1						4500
- Tuestan	172	-	140	150	- 79	- 85	-	7.4	-	-	32	- 10	4529
Tractor		254	149	153		85	96	74	63	53	32	19	1229
Note: 14 bodies exported to Singapore													
Ford Australia Sales - 1930 - Improved Model A													
MODEL	JAN	FEB	MAR	APR	MAY	JUN	JULY	AUG	SEP	OCT	NOV	DEC	TOTAL
Phaeton	-	-	-	-	-	147	105	53	40	3	33	8	389
Sport									12	10	25	52	99
Phaeton	ı	-	-	-	•	-	-	-	12	10	25	52	99
Roadster	-	-	-	-	-	138	91	53	19	1	14	22	338
Sports Rdster	-	-	-	-	-	-	-	-	34	33	35	31	133
Town Sedan	-	1	ı	-	1	-	10	42	41	8	30	21	152
Sports							_	0	4	,	0	10	4.0
Coupe	-	-	-	-	-	-	5	8	4	6	9	10	42
Fordor	-	-	1	-	-	1	7	18	12	5	8	3	54
Light Delivery	1	1	1	-	-	27	-	1	9	11	19	13	79
Car chassis	-	-	-	-	-	_	_	2	2	-	5	6	15
Van	-	-	-	_	-	_	-	-	_	-	3	1	4
Truck									_		_	-	
chassis -	-	-	-	-	-	-	-	-	2	-	-	-	1307
			- A A	-		مامه			N/10	ا ما	^		1307
14005							- 19					550	TOT 1
MODEL	JAN	FEB	MAR	APR	IVIAY	JUN	JULY	AUG	SEP	OCI	NOV	DEC	TOTAL
Phaeton	1	-	-	-	-	-	-	-	-	-	-	-	1
Roadster	-	-	-	-	-	-	-	-	-	-	-	-	0
Light Delivery	10	3	1	1	2	-	1	1	-	-	-	-	19
Van	_	-	-	-	-	-	-	-	-	-	-	-	0
Car Chassis	7	1	1	-	2	-	-	-	-	-	-	-	11
Fordor	-	-	-	-	-	-	-	-	-	-	-	-	0
Tudor	5	6	9	3	2	1	2	-	-	-	-	1	29
Sports Coupe	_	-	-	-	-	-	-	-	-	-	-	-	0
Business Coupe	_	-	-	-	-	-	-	-	-	-	-	-	0
Truck AA	16	4	8	16	5	2	9	3	3	3	7	3	79
Truck	1	10	14	15	15	26	11	16	12	1	12	13	146
chassis]		20		10	12	'	12	13	140
Note - 11 bo			1	1			1	1	1	1	1	1	
Tractor	13	11	5	9	10	14	6	5	9	9	8	9	108
	Ford												
MODEL	JAN	FEB	MAR	APR	MAY	JUN	JULY	AUG	SEP	ОСТ	NOV	DEC	TOTAL
Phaeton	14	20	13	10	18	14	10	11	14	15	25	20	184
Sport Phaeton	25	22	4	14	22	12	11	12	6	11	17	21	177
Roadster	11	9	20	18	10	14	5	17	9	13	13	19	158
Sports Rdster	27	24	33	26	18	11	16	16	12	10	21	27	241
Town Sedan	11	12	21	15	12	10	18	9	21	18	13	23	183
Sports Coupe	2	7	7	11	4	6	6	2	3	5	6	5	64
Fordor	2	4	3	3	3	4	2	1	1	3	3	4	33
1 01 001		-т	J	J	J	т_			1	J		-г	

Light Delivery	11	10	15	18	8	4	13	9	5	16	14	16	139
Van	2	4	6	1	3	6	4	1	2	1	5	1	36
Car chassis	6	4	6	9	7	6	7	6	4	3	7	5	70
Truck chassis	-	-	1	-	-	-	-	-	2	-	-	-	2
_	-	-	-	-	-	-	-	_	-	-	-	-	1287
	Ford Australia Sales - 1932 - Improved Model A												
MODEL	JAN		MAR										TOTAL
Phaeton	29	45	42	25	19	2	-	-	-	-	-	-	162
Sport Phaeton	22	16	26	21	23	1	-	-	-	-	-	-	109
Roadster	17	26	24	20	5	0	-	-	-	-	-	-	92
Sports R'ster	28	0	0	46	13	0	-	-	-	-	-	-	87
Town sedan	6	24	23	28	23	4	4	-	2	-	-	2	116
Sports Coupe	3	9	9	5	2	0	-	-	-	-	-	-	28
Fordor	3	3	5	2	1	0	-	-	1	-	-	-	14
Light Delivery	15	18	18	25	22	14	19	-	-	6	14	-	151
Van	4	1	3	1	1	4	1	-	-	-	-	-	15
Comm chassis	7	7	10	14	11	5	8	2	-	-	-	-	64
AA Truck	8	4	9	11	5	13	7	9	9	9	6	-	90
AA Chassis	15	20	4	27	25	22	31	4	22	25	-	-	195
Tudor 1929	mod	1	-	1	-	-	-	-	-	-	-	-	2
-	-	-	-	-	-	_	-	-	-	-	-	-	1125
Tractors	9	15	19	32	20	18	20	28	20	30	42	8	261